






## SOUTHERN GEORGIAN BAY REAL ESTATE

### **MARKET SNAPSHOT: SEPTEMBER 2019**

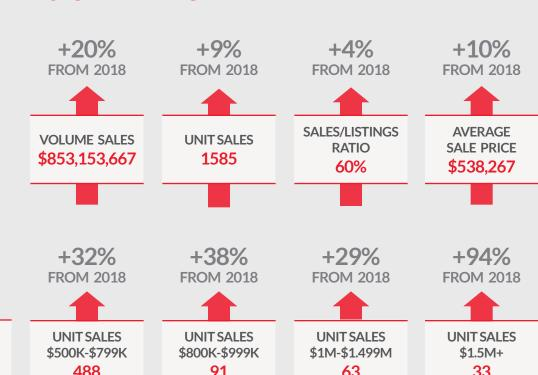


### **SEPTEMBER 2019**





### 2019 YEAR-TO-DATE



-24%

FROM 2018



+3%

FROM 2018












# 2019 TOTAL SALES BY TYPE

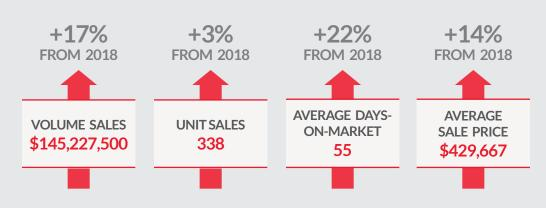


### SINGLE-FAMILY HOMES





### **CONDOMINIUMS**





### VACANT LAND

